

## GeneQuery<sup>TM</sup> Human Neural Development and Regeneration qPCR Array Kit (GQH-NDR) Catalog #GK006

#### **Product Description**

ScienCell's GeneQuery<sup>TM</sup> Human Neural Development and Regeneration qPCR array kit (GQH-NDR) is designed to facilitate gene expression profiling of key genes involved in (i) human neurogenesis, migration and adhesion; (ii) neural development and differentiation; (iii) neural regeneration; as well as (iv) key genes in related degeneration diseases, such as Alzheimer's Parkinson's and Huntington's diseases. 88 genes are selected in this kit based on database and literature research.

GeneQuery<sup>TM</sup> qPCR array kits are qPCR ready in a 96-well plate format, with each well containing one primer set that can specifically recognize and efficiently amplify a target gene's cDNA. The carefully designed primers ensure that: (i) the optimal annealing temperature in qPCR analysis is  $65^{\circ}$ C (with 2 mM Mg<sup>2+</sup>, and no DMSO); (ii) the primer set recognizes all known transcript variants of target gene, unless otherwise indicated; and (iii) only one gene is amplified. Each primer set has been validated by qPCR with melt curve analysis, and gel electrophoresis.

#### GeneQuery<sup>™</sup> qPCR Array Kit Controls

Each GeneQuery<sup>™</sup> plate contains eight controls (Figure 1).

- Five target housekeeping genes (ACTB, GAPDH, LDHA, NONO, and PPIH), which enable normalization of data.
- The Genomic DNA (gDNA) Control (GDC) detects possible gDNA contamination in the cDNA samples. It contains a primer set targeting a non-transcribed region of the genome.
- Positive PCR Control (PPC) tests whether samples contain inhibitors or other factors that may negatively affect gene expression results. The PPC consists of a predispensed synthetic DNA template and a primer set that can amplify it. The sequence of the DNA template is not present in the human genome, and thus tests the efficiency of the polymerase chain reaction itself.
- The No Template Control (NTC) is strongly recommended, and can be used to monitor the DNA contamination introduced during the workflow such as reagents, tips, and the lab bench.

| Component   | Quantity | Storage      |
|---|----------|--------------|
| GeneQuery <sup>™</sup> array plate with lyophilized primers | 1        | 4°C or -20°C |
| Optical PCR plate seal                                      | 1        | RT           |
| Nuclease-free H <sub>2</sub> O                              | 2 mL     | 4°C          |

#### **Kit Components**

Additional Materials Required (Materials Not Included in Kit)

| Component             | Recommended   |
|-----------------------|---|
| Reverse transcriptase | First-Strand cDNA Synthesis Master Mix, 4x (ScienCell, Cat #MB6008) |
| cDNA template         | Customers' samples  |
| qPCR master mix       | GoldNStart TaqGreen qPCR Master Mix (ScienCell, Cat #MB6018)        |

#### **Quality Control**

All the primer sets are validated by qPCR with melt curve analysis. The PCR products are analyzed by gel electrophoresis. Single band amplification is confirmed for each set of primers.

#### **Product Use**

GQH-NDR is for research use only. It is not approved for human or animal use, or for application in clinical or *in vitro* diagnostic procedures.

#### **Shipping and Storage**

The product is shipped at ambient temperature. Upon receipt, the plate should be stored at  $4^{\circ}C$  and is good for up to 12 months. For long-term storage (>1 year), store the plate at -20°C in a manual defrost freezer.

#### Procedures

Note: The primers in each well are lyophilized.

- 1. Prior to use, allow plates to warm to room temperature.
- 2. Briefly centrifuge at 1,500x g for 1 minute before slowly peeling off the seal.
- 3. Prepare 20 µl PCR reactions for one well as shown in Table 1.

| cDNA template                  | 0.2 – 250 ng |
|--------------------------------|--------------|
| 2x qPCR master mix             | 10 µ1        |
| Nuclease-free H <sub>2</sub> O | variable     |
| Total vo                       | lume 20 µl   |

*Important: Only* use polymerases with hot-start capability to prevent possible primerdimer formation. *Only* use nuclease-free reagents in PCR amplification.

4. Add the mixture of 2x qPCR master mix, cDNA template, and nuclease-free H<sub>2</sub>O to each well containing the lyophilized primers. Seal the plate with the provided optical PCR plate seal.

# Important: In NTC control well, do NOT add cDNA template. Add 2x qPCR master mix and nuclease-free H2O only.

- 5. Briefly centrifuge the plates at 1,500x g for 1 minute at room temperature. For maximum reliability, replicates are strongly recommended (minimum of 3).
- 6. For PCR program setup, please refer to the instructions of the master mix of the user's choice. We recommend a typical 3-step qPCR protocol for a 200nt amplicon:

| Step                 | Temperature            | Time       | Number of cycles |
|----------------------|------------------------|------------|------------------|
| Initial denaturation | 95°C                   | 10 min     | 1                |
| Denaturation         | 95°C                   | 20 sec     |                  |
| Annealing            | 65°C                   | 20 sec     | 40               |
| Extension            | 72°C                   | 20 sec     | 40               |
| Data acquisition     | Plat                   | e read     |                  |
| Recommended          | Melting curve analysis |            | 1                |
| Hold                 | 4°C                    | Indefinite | 1                |

Three-step cycling protocol

7. (Optional) Load the PCR products on 1.5% agarose gel and perform electrophoresis to confirm the single band amplification in each well.

Figure 1. Layout of GeneQuery<sup>™</sup> qPCR array kit controls.

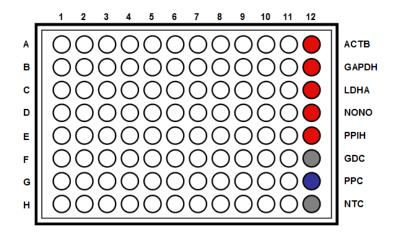
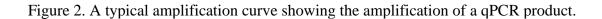


Table 2. Interpretation of control results:

| Controls                      | Results  | Interpretation   | Suggestions   |
|-------------------------------|--|--|---|
| Housekeeping<br>gene controls | Variability of a<br>housekeeping<br>gene's Cq value                      | The expression of the<br>housekeeping gene is<br>variable in samples;<br>cycling program is<br>incorrect | Choose a constantly expressed<br>target, or analyze expression levels<br>of multiple housekeeping genes;<br>use correct cycling program and<br>make sure that all cycle parameters<br>have been correctly entered |
| gDNA Control<br>(GDC)         | Cq ≥ 35  | No gDNA detected   | N/A   |
|                               | Cq < 35  | The sample is contaminated with gDNA   | Perform DNase digestion during<br>RNA purification step   |
| Positive PCR<br>Control (PPC) | Cq > 30; or<br>The $Cq$<br>variations $> 2$<br>between $qPCR$<br>Arrays. | Poor PCR performance;<br>possible PCR inhibitor in<br>reactions;<br>cycling program<br>incorrect         | Eliminate inhibitor by purifying<br>samples;<br>use correct cycling program and<br>make sure that all cycle parameters<br>have been correctly entered   |
| No Template<br>Control (NTC)  | Positive   | DNA contamination in<br>workflow   | Eliminate sources of DNA<br>contamination (reagents, plastics,<br>etc.)   |



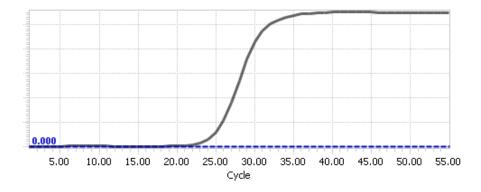
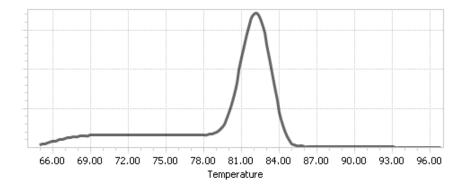


Figure 3. A typical melting peak of a qPCR product.



#### Quantification Method: Comparative $\Delta\Delta Cq$ (Quantification Cycle Value) Method

1. **Note:** Please refer to your qPCR instrument's data analysis software for data analysis. The method provided here serves as guidance for quick manual calculations.

You can use one or more housekeeping genes as a reference to normalize samples.

*Important:* We highly recommend using all 5 housekeeping genes included in this kit: ACTB, GAPDH, LDHA, NONO, and PPIH.

2. For a single housekeeping gene,  $\Delta Cq$  (ref) is the quantification cycle number change for that housekeeping gene (HKG) between an experimental sample and control sample.

 $\Delta Cq$  (ref) = Cq (HKG, experimental sample) - Cq (HKG, control sample)

When using multiple housekeeping genes as a reference, we recommend normalizing using the geometric mean [1] of the expression level change, which is the same as normalizing using the arithmetic mean of  $\Delta$ Cq of the selected housekeeping genes.

 $\Delta Cq$  (ref) = average ( $\Delta Cq$  (HKG1),  $\Delta Cq$  (HKG2),....,  $\Delta Cq$  (HKG n)) (n is the number of housekeeping genes selected)

*If* using all 5 housekeeping genes included in this kit (ACTB, GAPDH, LDHA, NONO, and PPIH) use the following formula:

 $\Delta Cq$  (ref) = ( $\Delta Cq(ACTB)$ + $\Delta Cq(GAPDH)$ + $\Delta Cq(LDHA)$ + $\Delta Cq(NONO)$ + $\Delta Cq(PPIH)$ )/5

*Note:*  $\Delta Cq$  (HKG) = Cq (HKG, experimental sample) - Cq (HKG, control sample), and  $\Delta Cq$  (HKG) value can be positive, 0, or negative.

3. For any of your genes of interest (GOI),

 $\Delta Cq$  (GOI) = Cq (GOI, experimental sample) - Cq (GOI, control sample)

 $\Delta\Delta Cq = \Delta Cq$  (GOI) -  $\Delta Cq$  (ref)

Normalized GOI expression level fold change =  $2^{-\Delta\Delta Cq}$ 

#### References

[1] Vandesompele J, De Preter K, Pattyn F, Poppe B, Van Roy N, De Paepe A, Speleman F. (2002) "Accurate normalization of real-time quantitative RT-PCR data by geometric averaging of multiple internal control genes." *Genome Biol.* 3(7): 1-12.

#### **Example:** Comparative $\Delta\Delta Cq$ (Quantification Cycle Value) Method

Table 3. Cq (Quantification Cycle) values of 2 genes-of-interest and 5 housekeeping genes obtained for experimental and control samples.

|              | Genes of | f Interest |       | House | keeping G | enes  |       |
|--------------|----------|------------|-------|-------|-----------|-------|-------|
| Samples      | GOI1     | GOI2       | ACTB  | GAPDH | LDHA      | NONO  | PPIH  |
| Experimental | 21.61    | 22.19      | 17.16 | 17.84 | 20.12     | 19.64 | 26.40 |
| Control      | 33.13    | 26.47      | 18.20 | 18.48 | 20.57     | 19.50 | 26.55 |

 $\begin{aligned} \Delta Cq \ (ref) &= (\Delta Cq(ACTB) + \Delta Cq(GAPDH) + \Delta Cq(LDHA) + \Delta Cq(NONO) + \Delta Cq(PPIH)) \ /5 \\ &= ((17.16 - 18.20) + (17.84 - 18.48) + (20.12 - 20.57) + (19.64 - 19.50) + (26.40 - 26.55)) \ /5 \\ &= -0.43 \end{aligned}$ 

 $\Delta Cq (GOI1) = 21.61 - 33.13$ = -11.52

 $\Delta Cq (GOI2) = 22.19 - 26.47$ = -4.28

 $\Delta\Delta Cq (GOI1) = \Delta Cq (GOI1) - \Delta Cq (ref)$ = -11.52 - (-0.43) = -11.09

 $\Delta\Delta Cq (GOI2) = \Delta Cq (GOI2) - \Delta Cq (ref)$ = -4.28 - (-0.43) = -3.85

Normalized GOI1 expression level fold change =  $2^{-\Delta\Delta Cq (GOI1)}$ =  $2^{11.09}$ = 2180

Normalized GOI2 expression level fold change =  $2^{-\Delta\Delta Cq}$  (GOI2)

 $= 2^{3.85}$ = 14.4

*Conclusion:* Upon treatment, expression level of GOI1 increased 2,180 fold, and expression level of GOI2 increased 14.4 fold.



# GeneQuery<sup>™</sup> Human Neural Development and Regeneration qPCR Array Kit (GQH-NDR) Catalog #GK006

GeneQuery<sup>™</sup> Human Neural Development and Regeneration qPCR Array Plate Layout\* (8 controls in Bold and Italic)

|   | 1       | 2     | 3        | 4     | 5     | 6     | 7       | 8        | 9      | 10     | 11     | 12    |
|---|---------|-------|----------|-------|-------|-------|---------|----------|--------|--------|--------|-------|
| Α | ABCA1   | APP   | BMP8B    | DCX   | GDNF  | IL3   | NEUROD1 | NRP1     | PARD3  | POU4F1 | S100B  | АСТВ  |
| В | ABCA7   | ARTN  | CD33     | DRD2  | GPI   | KMT2A | NEUROG1 | NRP2     | PARK2  | PSEN1  | SEPT5  | GAPDH |
| С | ACHE    | ASCL1 | CDK5R1   | EFNB1 | HDAC4 | LRP1  | NEUROG2 | NSG1     | PARK7  | PSEN2  | SLC6A3 | LDHA  |
| D | ADORA1  | BCL2  | CDK5RAP2 | EGF   | HES1  | MAP2  | NOG     | NTF3     | PAX3   | PTN    | SLIT2  | NONO  |
| E | ADORA2A | BDNF  | CLU      | EP300 | HEY1  | MDK   | NOTCH1  | NTF4     | PAX5   | RAC1   | SNCA   | PPIH  |
| F | APBB1   | BIN1  | CREB1    | EPHA1 | HEYL  | MEF2C | NOTCH2  | NTN1     | PAX6   | REST   | SOX2   | GDC   |
| G | APBB2   | BMP2  | CREBBP   | ERBB2 | HTR2A | NDN   | NR4A2   | OLIG2    | PICALM | ROBO1  | TGFB1  | РРС   |
| н | APOE    | BMP4  | CXCL1    | FGF2  | HTT   | NDP   | NRCAM   | PAFAH1B1 | PINK1  | S100A6 | TNR    | NTC   |

\* gene selection may be updated based on new research and development

# Appendix. Plate type choice chart.

## Plate type A

| Brand                 | Model                     | kit catalog # |
|-----------------------|---------------------------|---------------|
| ABI / Life Tech       | ABI 5700                  | GK006-A       |
|                       | ABI 7000                  | GK006-A       |
|                       | ABI 7300                  | GK006-A       |
|                       | ABI 7500                  | GK006-A       |
|                       | ABI 7700                  | GK006-A       |
|                       | ABI 7900 HT               | GK006-A       |
|                       | QuantStudio               | GK006-A       |
|                       | ViiA 7                    | GK006-A       |
| Bio-Rad               | Chromo4                   | GK006-A       |
|                       | iCycler                   | GK006-A       |
|                       | iQ5                       | GK006-A       |
|                       | MyiQ                      | GK006-A       |
|                       | MyiQ2                     | GK006-A       |
| Eppendorf / Life Tech | Matercycler ep realplex 2 | GK006-A       |
|                       | Matercycler ep realplex 4 | GK006-A       |
| Stratagene            | MX3000P                   | GK006-A       |
|                       | MX3005P                   | GK006-A       |

## Plate type B

| Brand           | Model                | kit catalog # |
|-----------------|----------------------|---------------|
| ABI / Life Tech | ABI 7500 Fast        | GK006-B       |
|                 | ABI 7900 HT Fast     | GK006-B       |
|                 | QuantStudio Fast     | GK006-B       |
|                 | StepOnePlus          | GK006-B       |
|                 | ViiA 7 Fast          | GK006-B       |
| Bio-Rad         | CFX Connect          | GK006-B       |
|                 | CFX96                | GK006-B       |
|                 | DNA Engine Opticon 2 | GK006-B       |
| Stratagene      | MX4000               | GK006-B       |

# Plate type C

| Brand | Model                     | kit catalog # |
|-------|---------------------------|---------------|
| Roche | Lightcycler 96            | GK006-C       |
|       | Lightcycler 480 (96-well) | GK006-C       |